

Overview



COVID-19 outbreak and Umicore's response

H1 2020 business review

Outlook

H1 2020 financial review

Wrap up

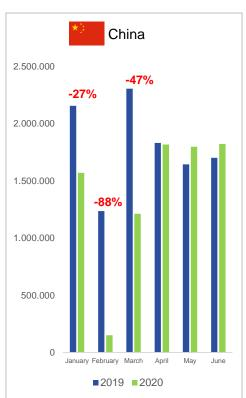
Q&A

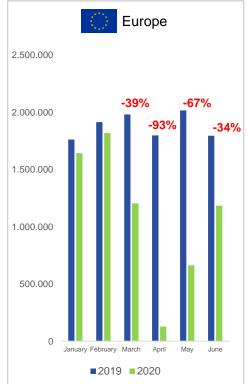


COVID-19 outbreak: impact on auto-industry



H1 2020 YoY evolution of passenger car production across all powertrains (source: IHS & Umicore - 20/07/2020)







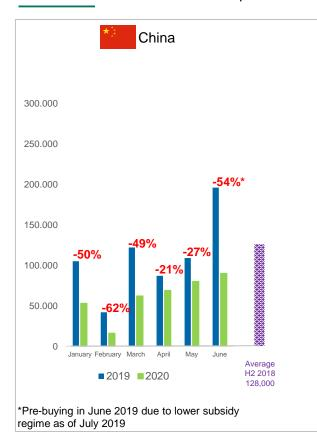


H1 2020 global car production down 35% YoY

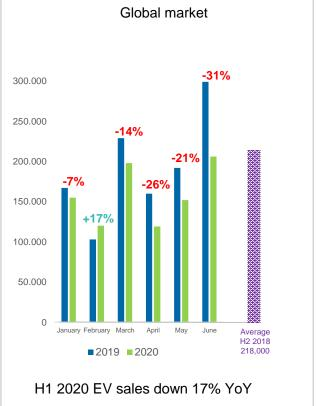
COVID-19 outbreak: impact on EV sales



H1 2020 YoY evolution of BEV and pHEV car sales (source: EV Volumes)









Immediate measures in response to COVID-19

Keeping our people healthy and ensuring safe working conditions

Strict hygiene and precautionary measures

Dedicated task force to monitor operations globally

Preserving cash

Reduce costs (e.g. production capacity adjusted and use of temporary unemployment measures where applicable)

Optimize working capital

Delay investments except for EHS and strategic projects

Reduced dividend of € 0.375 per share for the full year 2019



Assessing production footprint and asset utilization

Consolidation of North American automotive catalyst production activities in Burlington, Canada

Discontinuation of automotive catalyst production in Tulsa, USA

Additional cash and non-cash adjustments may be required in H2

Strengthening of funding structure and increasing liquidity

Additional funding: placement of € 500 m convertible bond and € 125 m loan from EIB

Strong balance sheet with ample liquidity (€ 1.2 bn cash and equivalents + ~ € 1bn additional committed undrawn credit lines)

Well-balanced LT debt profile with no material maturities prior to 2023



H1 2020 business review

Key figures H1 2020



REVENUES € 1.6 bn -4% YoY	Adjusted EBIT € 243 m Stable YoY	Free Operating Cash Flow € 108 m Net debt at € 1,349 m Net debt / LTM Adj. EBITDA 1.75x	
Adjusted NET PROFIT (Group share)	Adjusted EBITDA € 376 m +5% YoY	CAPEX € 152 m	
€ 148 m Adjusted EPS € 0.62 Interim dividend of € 0.25 per share		ROCE 10.9%	

Strong performance in Recycling offset COVID-19 impact in Catalysis and E&ST



Catalysis H1 2020 performance



Revenues -20% and Adj. EBIT -75%; severe impact from COVID-19 and related car OEM production shutdowns

Automotive Catalysts

Widespread car OEM production shutdowns and car sales plunging

Severe impact on revenues and volumes

Further outperformance of LDV market in China

HDD less down than market given higher demand for China V technologies

Precious Metals Chemistry

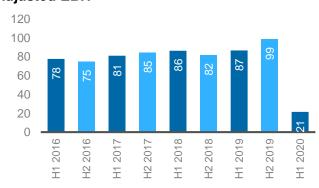
Revenues down due to COVID-19 impact on automotive industry

Continued strong demand for pharmaceutical ingredients and fuel cell catalysts

REVENUES



Adjusted EBIT



million €

● H2



E&ST H1 2020 performance



Revenues -8%; Adj. EBIT -47%; severe COVID-19 impact and higher fixed costs

Rechargeable Battery Materials

Overall volumes of cathode materials lower YoY and materially lower than expected due to COVID-19

Higher fixed costs related to recent and ongoing expansions

Significant negative operating leverage

Positive contribution of Kokkola activities acquired in Dec. '19

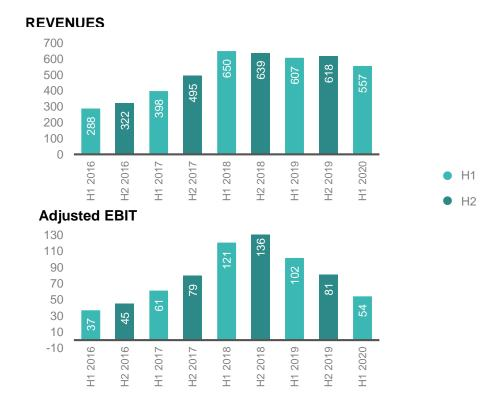
Construction of Nysa plant delayed due to COVID-19 restrictions; commissioning planned in H1 2021

Cobalt & Specialty Materials

Most end-markets impacted by COVID-19

Lower cobalt and nickel prices impacted refining & recycling activities

Electroplating recorded slightly higher revenues; revenues in **Electro-Optic Materials** were roughly stable





Recycling H1 2020 performance



Revenues +40%; Adj. EBIT +150%; increased volumes, higher metal prices and favorable supply mix

Precious Metals Recycling

Higher processed volumes (vs. extended maintenance in H1 19)

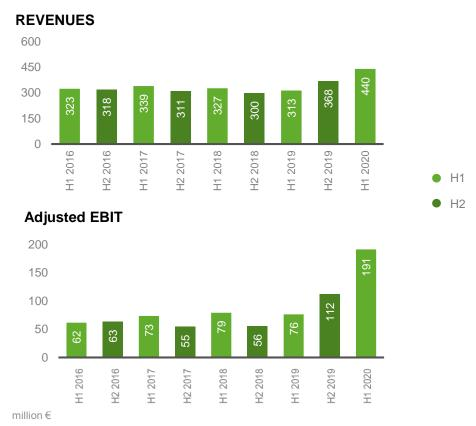
Higher metal prices

Robust supply conditions and optimization of input mix

Increased Jewelry & Industrial Metals revenues

Substantial earnings contribution from **Precious**

Metals Management





Environmental focus on the Hoboken plant



Lead in blood children

Multiple years of decreases with **2019** readings **historically low**, well below 5µg/dl norm

Unexpected increase in July 2020 readings, despite dust emissions well below the legal norm

Root-cause investigations ongoing, exploring solutions, including the possibility of making an offer to buy certain houses closest to the plant



Fire incidents

Fire in **lead refinery** in March 2020

Small fire on the **roof of a waste water treatment section** in July

Root-cause investigations ongoing, increased focus on prevention and fire protection

Continue to dedicate substantial investments to the environment and intensify the **investment program** launched several years ago to **further reduce emissions**.

Reinforce **internal organization** and further **strengthen emergency planning** to protect the environment and to minimize the impact on the community. **Safe operations remain our top priority**.



Outlook

2020 outlook



Given the current evolution of the pandemic and the uncertainty it creates in Umicore's key end-markets, it remains impossible to provide a reliable quantified outlook for 2020.

Notwithstanding the very limited market visibility, Umicore continues to expect its **full year** adjusted EBIT to be below the levels reached in 2019.



CATALYSIS

2020 Adj. EBIT expected well below levels of 2019

H2 revenues and Adj. EBIT well above H1 levels, based on a scenario of 25% drop in global car production in 2020



ENERGY & SURFACE TECHNOLOGIES

2020 Adj. EBIT expected well below levels of 2019

H2 Adj. EBIT likely below H1 levels as inventory corrections in the rechargeable battery supply chain are expected to exacerbate the impact of weak trading conditions across business units



RECYCLING

2020 Adj. EBIT expected well above levels of 2019

H1 performance not to be extrapolated to H2:

- 4-week planned maintenance shutdown (PMR)
- Seasonality effects in other businesses

Long-term growth drivers remain intact





COVID-19 stimuli plans aimed at a 'green recovery' in China and Europe

China: Extension of NEV subsidy plan from 2020 until end 2022 and confirmation of increased mandatory NEV credit targets for 2021-2023

Europe: EU recovery plan predicated on European Green deal, including ambition towards zero-emission mobility. Stimuli packages in several countries (Germany, France, Spain) with subsidies for electrified vehicles



Tightening emission norms continue to be on the agenda in key regions, confirming the need for more complex automotive catalyst technologies going forward



Resource scarcity and complexity of materials

Path towards a more circular economy

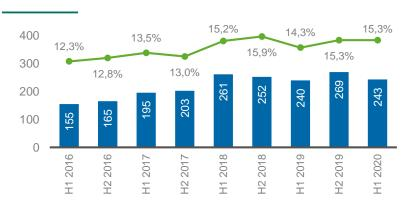


H1 2020 financial review

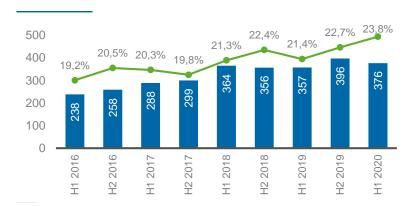
Recycling results offset impact of automotive industry downturn on Catalysis and E&ST



Adj. EBIT & Adj. EBIT margin



Adj. EBITDA & Adj. EBITDA margin



Adjusted EBIT at € 243 million, in line with H1 19

Stellar Adjusted EBIT growth in Recycling offset by decreases in Catalysis and E&ST

€ 16 million higher D&A charges year on year from recent investments & acquisition

Increased Adjusted EBIT margin, supported by higher Recycling margin

Adjusted EBITDA increasing 5%

Strong operating cash flow with second highest half year Adjusted EBITDA contribution of recent years

High Adjusted EBITDA margin further increased in H1 20

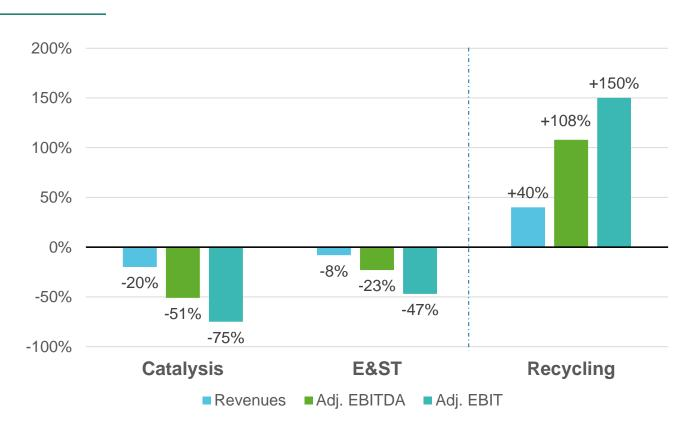
million €

Pronounced offsetting operating leverage effects



Negative in Catalysis and E&ST vs positive in Recycling

H1 YoY evolution



Group

Revenues -4%

Adj. EBITDA +5%

Adj. EBIT +1%

Full P&L



Million €	H1 2020	H1 2019
Adjusted EBIT	243.0	239.6
- Net finance cost	(44.5)	(39.2)
- Adjusted Tax	(47.5)	(46.2)
Adjusted net result	151.1	154.1
- Minorities	(2.7)	(3.1)
Adjusted net result Group share	148.4	151.0
Adjusted EPS	0.62	0.63
Adjustments to net result Group share	(57.5)	(2.7)
Net result Group share	90.9	148.3

Stable Adjusted net Group result and Adjusted EPS, reflecting stable operating income

Higher interest charges on the back of higher financial debt, partly offset by lower forex costs

Stable adjusted tax charge and stable effective adjusted group tax rate (24.3%)

Substantial adjustments in response to COVID-19

EBIT adjustments



	H1 2020
Restructuring-related charges	(30.9)
Selected non-current asset impairments	(31.5)
Other adjustments	(9.9)
Total EBIT adjustments	(72.3)
Adjustment to tax result	13.6
Adjustment to minorities	1.2
Net adjustments (Group Share)	(57.5)

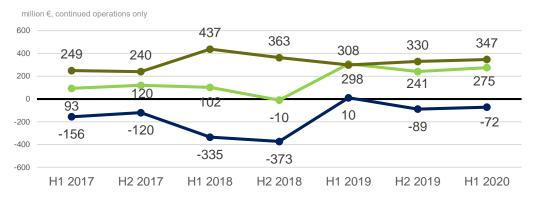
EBIT adjustments of - € 72 million :

- Reflects impact of COVID-19
- Combination of:
 - impact from restructuring measures (€ 31 million); and
 - impairment of selected noncurrent assets (€ 31 million)
- € 48 million non-cash charges, € 24 million cash-nature items
- Additional sizeable adjustments may be required in H2 20

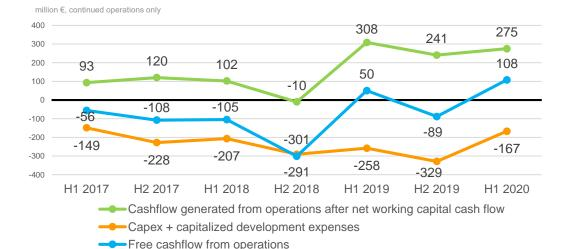
million €

Increase in free operating cash flows





- --- Cashflow generated from operations after net working capital cash flow
- Net working capital cash flows
- Cashflow generated from operations before net working capital cash flow



Cash flow from operations before changes in working capital up at € 347 million

Increase in cash working capital of € 72 million mostly driven by higher precious metal prices

Cash working capital increase in Catalysis and Recycling, partly offset by decrease in E&ST

Free cash flow from operations up at € 108 million

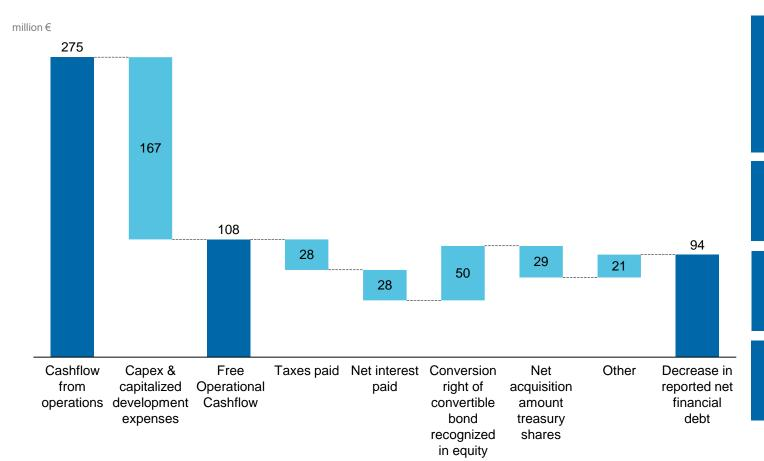
More than double last year's number

Capex delayed in view of market context (€ 152 million vs € 241 million in H1 19)

^{*}Free cashflow from operations = cashflow generated from operations - capex & capitalized development expenses

Net cash flow bridge





Free operating cashflow of € 108 million translating in similar decrease in reported net financial debt (€94 million) versus start of the year

Includes € 50 million portion of convertible bond accounted for as equity

Combined cash out related to net interest charges and taxes below level of H1 19

Benefiting from absence of final 2019 dividend payout

Further strengthening and diversification of funding base



Stable net financial debt of € 1,349 m, slightly below the level of end 2019

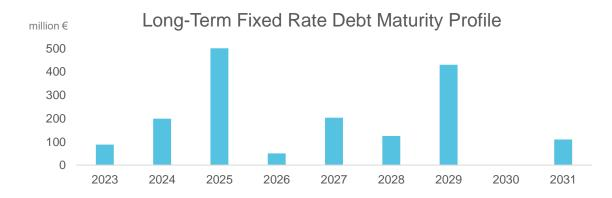
Corresponds to robust credit ratios:

- Net debt / LTM Adjusted EBITDA ratio of 1.75x
- Net gearing ratio of 34 %

Further extended strong liquidity base in June:

- € 125 m 8-year EIB loan
- € 500 m 5-year convertible bond
- € 1.2 bn cash on balance sheet at 30
 June in addition to appr. € 1 bn of committed undrawn credit lines







Wrap-up

Wrap-up



Umicore's priority remains to keep its employees healthy and ensure safe working conditions

Strong performance in Recycling offset COVID-19 impact in Catalysis and Energy & Surface Technologies Resilient H1 20 results, in most challenging context ever faced, highlight merits of complementarity of activities within portfolio

Portfolio of complementary activities, prudent liquidity management and disciplined investment approach make Umicore well equipped to maintain its strategic course and emerge stronger from this crisis

Long-term strategic drivers remain intact, supporting growth opportunities in clean mobility and recycling



Q&A

Financial calendar



21 August 2020 Ex-interim dividend trading date

24 August 2020 Record date for the interim dividend

25 August 2020 Payment date for the interim dividend

